Al-Powered Network Optimization: Transforming Operations

Rohit Khubnani, Consulting Engineer @rkhubnan

AIHUB-1010

Cisco Webex App

Questions?

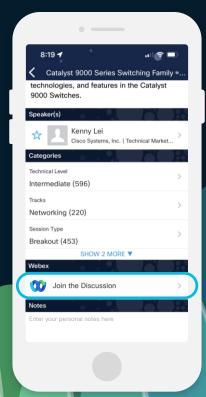
Use Cisco Webex App to chat with the speaker after the session

How

- 1 Find this session in the Cisco Live Mobile App
- 2 Click "Join the Discussion"
- 3 Install the Webex App or go directly to the Webex space
- 4 Enter messages/questions in the Webex space

Webex spaces will be moderated by the speaker until June 7, 2024.

https://ciscolive.ciscoevents.com/ciscolivebot/#AIHUB-1010






Agenda

- Understanding AI in Networking
- Al-Powered Predictive Analysis
- Streamlining Management with Al
- Al-Enhanced Troubleshooting
- Conclusion and Key Takeaways
- Audience Engagement and Q&A



Understanding Al in Networking



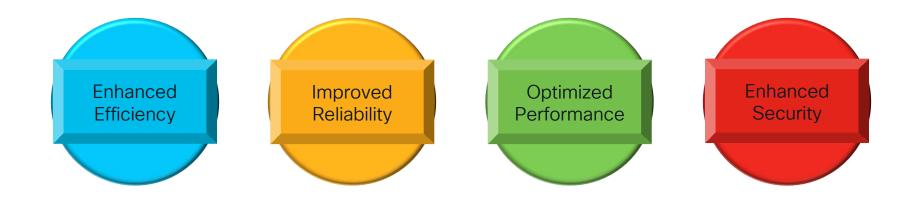
Al-driven Networking Transformation

- Traditionally, network management relied heavily on manual configurations and reactive troubleshooting.
- With the introduction of AI, we have transcended these limitations by enabling:
 - Predictive Analysis
 - Automated Decision-making
- Al manage and optimize networks by harnessing the power of:
 - Data-driven Insights
 - Intelligent Algorithms




Al's Impact on Networking

From predicting network failures before they occur to dynamically optimizing traffic flow, AI empowers networks with:



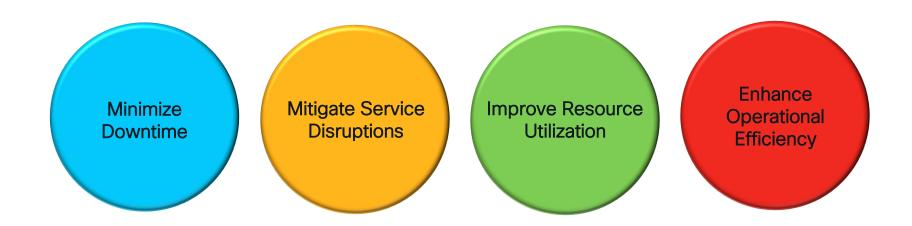


Al-Powered Predictive Analysis



Driving Proactive Maintenance

- Goal of predictive analysis is to drive proactive maintenance.
- Shift from reactive to proactive maintenance.





Harnessing Data Insights

- Al algorithms continuously analyze vast amounts of network data in real-time, identifying:
 - Patterns and Trends
 - Anomalies that signal issues or opportunities for optimization
- By harnessing these data insights, AI enables network administrators to make informed decisions.
- Taking preemptive actions to ensure network stability and performance.

Identifying Patterns and Anomalies

- Goes beyond traditional monitoring approaches by detecting subtle patterns and anomalies in network behavior.
- Detection of Issues Sudden spike in traffic, a deviation from normal user activity, or a recurring performance bottleneck.
- Proactive Response Al algorithms can flag these issues early on, allowing administrators to investigate and address them proactively.
- Minimizes the risk of service disruptions and downtime, enhancing overall network reliability.



Anticipating Future Events

- Empowers network management teams to anticipate future events based on historical data and predictive models.
- Analyze past network performance metrics and correlate them with environmental factors and application usage patterns.
- Forecast potential network congestion, capacity shortages, or security threats.
- Armed with these insights, organizations can implement preventive measures and optimize resource allocation to mitigate risks and ensure seamless network operations.



Scenario: A multinational corporation (Company X) operates in various regions globally. With a rapidly growing user base and expanding digital infrastructure, Company X anticipates challenges in managing network capacity to meet increasing demands.

Challenge: Without effective capacity planning, Company X risks facing network congestion, and performance degradation during peak hours of operation.



Solution: Leveraging predictive analytics, Company X adopts a proactive approach to capacity planning. By analyzing historical data on network usage and application traffic, they identified periods of high demand and potential bottlenecks in their network infrastructure to forecast future network bandwidth demands accurately.

Implementation:

Collect Data

Data Preprocessing

Visualize Data

Train Models

Predictive
Analytics with
LLMs



Collect Data

- Combination of network monitoring tools and logging systems were used to collect extensive data on network usage, traffic patterns, application usage, and user behavior.
- Data is stored in databases in a structured format.



Data Preprocessing

 We use Python libraries Pandas and NumPy to clean and normalize data.



Visualize Data

 We use Python libraries Matplotlib and Seaborn for initial visualizations.



Train Models

• We use machine learning models fbprophet for time series forecasting and anomaly detection.



Predictive Analytics with LLMs

We use an LLM, in this case Llama 2

- For interpreting and summarizing the predictive analytics results.
- Providing insights and recommendations based on predictive analytics.



"Analyze the following data and predict future network capacity requirements: \n" + str(data.tail(100))

"Based on the following forecasted data, provide recommendations for network capacity planning: \n" + str(forecast.tail(100))



Scenario: A multinational corporation (Company Y) operates a vast network infrastructure consisting of critical routers and switches. With network downtime having severe repercussions on business operations, it recognizes the importance of preventive maintenance to mitigate the risk of hardware failures and service disruptions.

Challenge: Company Y faces the challenge of minimizing unplanned outages and ensuring the reliability of their network infrastructure. Reactive maintenance approaches often lead to downtime, impacting productivity, revenue, and customer satisfaction.



Solution: Leveraging predictive analytics, Company Y adopts a proactive approach to maintenance, focusing on preventive measures to address potential hardware failures before they occur.

Implementation:

Telemetry Data
Collection

Predictive Maintenance Models

Risk Assessment

Preemptive Maintenance Actions



Telemetry Data Collection

- We collected telemetry data from network devices, capturing information on performance metrics, error logs, and health indicators.
- Data was cleaned, normalised and stored into database in a structured format.



Predictive Maintenance Models

 We leveraged machine learning using random forest algorithm model to predict equipment failures and evaluated the model's performance using sklearn library to identify early indicators of hardware failure.



Risk Assessment

- Health and performance of critical network devices were continuously monitored, by using predictive maintenance models.
- We prioritize devices and components that showed higher risk score.




Pre-emptive Maintenance Actions

 Based on predictive insights company schedules maintenance window, replacing hardware identified as at-risk or nearing end-of-life, minimizing the likelihood of unplanned outages.



Streamlining Management with Al



Automated Provisioning and Configuration

Al-driven Automation - Predefine templates and policies to automate the provisioning process, ensuring standardized configurations.

Scenario: Deploying a new branch office with dozens of network devices.

Solution: Al-driven Automation.

- Define desired configuration parameters and policies
- Within minutes, all devices are provisioned and configured according to the predefined policies, eliminating manual effort and minimizing the risk



Dynamic Network Optimization


Al-driven Automation - Networks can dynamically adjust parameters based on real-time telemetry data to optimize the performance.

Scenario: Sudden surge in network traffic due to a high-profile event.

Solution : Al-driven Automation can intelligently detect the increased demand and dynamically optimize bandwidth allocation, ensuring optimal performance for critical applications without human intervention.



Al-Enhanced Troubleshooting



cisco live

Automated Anomaly Detection

Al-Enhanced Troubleshooting - Analyze vast amounts of telemetry data in real-time, flagging anomalies and deviations from normal network patterns automatically.

Scenario: Sudden spike in network latency occurred during peak usage hours.

Solution : All algorithm detect the anomaly instantly by recognizing the deviation of traffic and latency levels from the normal patterns.



Intelligent Root Cause Analysis


Al-Enhanced Troubleshooting - Correlate diverse data sources, such as network traffic, device configuration, network logs, user behavior, to identify the underlying cause of a network issue.

Scenario: Critical application experiences intermittent connectivity issues.

Solution : All algorithm analyze entire network ecosystem and correlate to identify potential misconfigurations, routing issues, resource constraints or performance bottlenecks that contribute to problem.



Conclusion and Key Takeaways




Conclusion and Key Takeaways

- Al relevance in networking to enhance efficiency, reliability, security, and performance across the network infrastructure.
- Al-Powered Predictive Analysis
 - Proactive Capacity Planning
 - Preventive Maintenance for Network Equipment
- Application of AI in automated management, and dynamic traffic optimization.
- Al aids in faster and more accurate network troubleshooting through automated anomaly detection, and intelligent RCA.



Audience Engagement and Q&A



Complete Your Session Evaluations



Complete a minimum of 4 session surveys and the Overall Event Survey to be entered in a drawing to win 1 of 5 full conference passes to Cisco Live 2025.



Earn 100 points per survey completed and compete on the Cisco Live Challenge leaderboard.



Level up and earn exclusive prizes!



Complete your surveys in the Cisco Live mobile app.



Continue your education

- Visit the Cisco Showcase for related demos
- Book your one-on-one Meet the Engineer meeting
- Attend the interactive education with DevNet, Capture the Flag, and Walk-in Labs
- Visit the On-Demand Library for more sessions at www.CiscoLive.com/on-demand

Contact me at:

https://www.linkedin.com/in/rohit-khubnani/



Thank you

